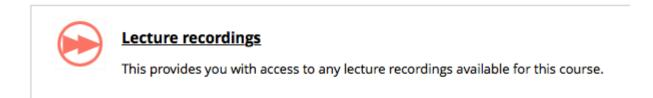
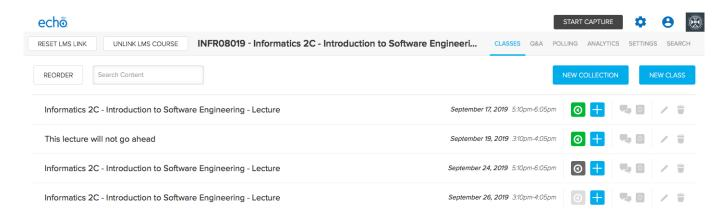
Lecture recording scheduler

The Media Hopper Replay page for your course displays *when* recordings are scheduled, but not *where*. So, when you select the *Lecture recordings* link in Learn...



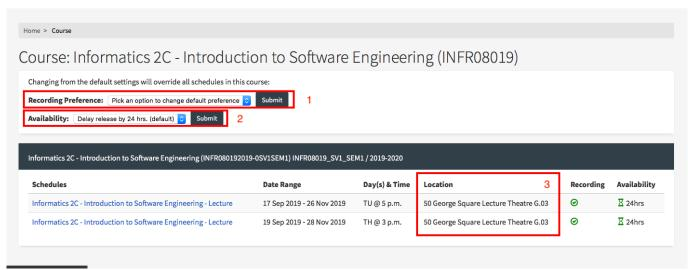
... you see something like this:



But what if you want to check *where* your classes are scheduled for recording?

You can visit the <u>Media Hopper Replay scheduler</u>*. Enter the course name or course code (be sure to select the correct instance) and you will see something like this:





- you can change your recording preference and give a reason why. Please remember — this changes recording preference for all lectures within your course. If you want to change at a more granular level, please select the specific scheduled lecture (eg TU @ 5pm)
- you can change the availability of your recordings from the default 24 hour delay to 'immediately' or 'manual release'
- 3. you can enable live streaming of classes
- 4. you can check the location of the scheduled recordings.

Further information on the Media Hopper Replay scheduler can be found here: https://www.ed.ac.uk/information-services/learning-technology/media-hopper-replay/help-and-support/staff-help-and-support/replay-scheduler

*By default, only Course Organisers and Course Secretaries are added to a course in the Replay Scheduler, so people can only see information on the site for a specific course where they have one of these two roles. Additional users can be added by the CO or CS, who will then be able to manage opt-outs and release timings.